"A Study To Assess The Attitude Of Parents On Addiction Of Smartphone Among Children InSelected Area Of Makhnumajra Baddi, Distt. Solan, [H.P]"

Ms. Deepika Kumari¹, Ms. Sona Sharma²

Nursing Tutor Awasthi Institute Of Nursing College Nalagarh, Solan H.P-174101 Ms. Sona Sharma Associate Professorbuest Nursing College Baddi, Solan, H.P-173205

Abstract-

Aim of study to assess the level of attitude of parents on addiction of smartphone among children in selected area of Makhnumajra, Baddi, Distt. Solan.

Material And Methods: A quantitative research approach, non-experimental, descriptive research design was used in this study. The sample was selected by random sampling technique. Sample size was 120. A Likert scale was used to assess the level of attitude of parents regarding addiction of smartphone among children in selected area of Makhnumajra Baddi. The tool was validated by the experts and found to be valid for this study. The results show that out of 120 parents, 3.33% were disagree, 33.33% were strongly disagree, 10.00% were agree and 53.33% were strongly agree regarding addiction of smartphone among children. The study participants showed strongly agree regarding addiction of smartphone and significant association was found among socio demographic variables as education of mother.

Study Findings

Regarding level of attitude of parents among addiction of smartphone of childrenwere found to be like this: The level of attitude of parents regarding addiction of smartphone among children revealed that out of 120 parents 4(3.33) parents were disagree, 40(33.33) parent were strongly disagree, 12(10.00) parents were agree and 64(53.33) parents were strongly agree regarding addiction of smartphone of children.

With regard to the association between the attitude regarding addiction of smartphone by children among parents and selected socio- demographic variables in the present study findings revealed that there was a significantly associated with mother's education.

Conclusion: The study shows that parents of Makhnumajra Baddi were strongly agree related to addiction of smart phone among children.

Date of submission: 26-08-2024 Date of acceptance: 06-09-2024

I. Introduction

The current generation in growing up in an era, where smartphone devices are normal part of daily communication and interaction. Families are spending more times indoors with multiple electronic devices and less time interacting face to face in outdoorsetting.

Most of the early adopters of smart devices are from the younger generation, specifically teenagers. Such devices have become integral part of their lives allowing them to stay connect all over and around. The uses of smartphone offer advantages like playing games online, watching videos, socializing by electronic media, experiencing thearray of information on World Wide Web.

The widespread use of mobile phones has been reported worldwide, reaching 3.5 billion global users in 2020. All generation groups are addicted to use of smartphone. Smartphone have achieved a milestone in modern technology where they become handy to everyone. Advancement take place in mobile phone technology has enabled its use in online purchasing as well as communication on one hand, it is the fastest source to everything. But we cannot deny the fact of its harmful effects. The young team are the age groups who has been addicted to smartphone.

Parenting behavior and childrearing practicing are important factors in determining how child develop. The quality of interactions between the child, the parent and siblings intervene the relation that the child will have with others outsides the home. Consequently, we are of the opinion that the views and experience of parents are an important component to understanding the phenomenon of smartphone over use among children. There have been few studies on the awareness of parents of the risk of their children's smartphone overuse and parent's attitudes towards this societal phenomenon, which are considered crucial factors when investigating and determining which investigations to use to control this public health issues.

DOI: 10.9790/1959-1305011826 www.iosrjournals.org 18 | Page

It is only the parents who can mold child's behavior personality in this regard parents can play an important role in enhancing the sense of responsibility in vigilant use of mobile at the early age. Smartphone addiction is a phenomenon that pertains uncontrollability of their usage, people with this problem encounter, social, psychological and health problems. They damage the visual system and sensitive part of the ear. They develop lethargy and depression and high risk of exposure to brain tumor. The personal addiction of smartphone is deeply affected the persons social and personal skills. It is noticed that youngster is expert at texting but poor at real communication with someone faces to face. It may find a kid holding full grip on a computer game but not on any outdoor games. This is really considerable real issue attached with future security of young generations. They all prioritized smartphone their self. Children who have start to use smartphone in their early lifetime have changes in their physical and emotional level due to disturbance in sleeping patterns and existing illness.

In this technology driven world we spend most of over time with our mobile phones. Remembers the days back when we use to have a landline in our homes, the good old days never come back where we use the phones only for contacting someone and answering calls. The evolution of phone and technology develop rapid and now everyone in house has their smartphone we have so many apps which are useful for us which make our life easy. We can pay a bill, order food online, book tickets. But the problem is serious when we misuse and use a smartphone limitlessly. The problem is children uses mobile phones all day and so we can say that even children are addicted to this. The smartphone is affecting growth and development of children when they use it without limits.

The frequent use of smartphone devices for long period of time can have an impact on users. Previous studies have shown that smartphone overuse is associated with physical health problems such as obesity, headaches, vision problems, neck, shoulder and backpain.

In addition, psychological problems have been identified including anger and violence, loneliness and depression and insomnia.

Smartphone are equipped with multimedia phone features, which includes camera functions, sound recording functions, video functions and many others. These features assist students to drive their learning process and dreaming effectively. According to Kibana and Magaya 2015. Most smartphone and recreational applications are addicted to both the higher level and lower levels students in Tanzania, which in turn effects their academics performance. The applications included WhatsApp, twitter and Facebook. Furthermore, learning system have emerged over the year and involve ubiquitous learning [u learning], which being powered by smartphone capabilities in the learning environment. According to Jung 2014, ubiquitous learning [u learning] combines the characteristics of electronic learning [e learning] and mobile learning [m learning], in driving forward different form of learning through the internet connection process in 21th century.

Smartphone have penetrated into people's lives at a speed that one can barely notice. Problematic use of smartphone has been differentiated as a type of addiction. Due to the adverse impact of smartphone addiction on affect, social, and behavioral development, it has become one of the most common non-drug addictions in the contemporary era. On top of this, smartphone addiction shares typical withdrawal symptoms associated with drug, internet, and other types of addiction, such as being out of control, tolerance, mood changes, and relapse. Reactions resulting from brain activation by certain stimuli are also identical. In particular, smartphone addiction has a significant impact on adolescents, resulting in a number of mental and physical dysfunctions such as suicide, sleep disorder, anxiety, depression, unhappiness, and low self-esteem; in addition, it spoils their academic performance and leads to interpersonal difficulties.

It is evident that teenagers and young adults are heavier users of smartphone. Smartphone addiction has translated into a serious behavioral issue among the young. The considerable amount of time that they spend on smartphone influences their interpersonal difficulties. Conversely, a positive parent—child relationship can improve social skills and reduce problematic behaviors. In particular, loneliness is a common emotional response among adolescents with poor parent—child interaction. Antonoil-Toland found that the parent—child relationship was one of the best predictors of adolescent loneliness; namely, a poorer parent—child relationship fosters a greater level of loneliness in young people. Loneliness in today's world seems increasingly ubiquitous, while the use of communication devices in the era of the Internet has made this loneliness worse. In addition, Zhang et al. saw that the parent—child relationship could indirectly affect teen Internet addiction, via associated loneliness. In contrast, people with high self-efficacy tend to take more positive action to offset their loneliness.

Need Of Study: The growing prevalence of phone addiction has raised conures among researchers, psychologists and society as a whole. A number of problematic behaviors have emerged in the information technology era, such as gambling, internet, gaming and sexual behaviors, which may lead to compulsive engagement. extreme instances may lead to individual feelings unable to control these behaviors may be considered non behavioral substance addictions.

The frequents use of smartphone devices for long periods of time can have an impact on users. Previous studies have an impact on users. previous studies have shown that smartphone overuse is associated with physical health problems such as obesity, headache, vision problems, and neck, shoulder, and backpain. I addition, psychological problems and neck, shoulder, and back pain. In addition, psychological problems have been identified, including anger and violence, loneliness and depression and insomnia.

However, the smartphone poses a negative impact on our ability to think, remember, pay attention, and regulate emotions. The increase in popularity and frequency of smartphone use has led to the emergence of clinic cases of people presenting with abuse symptoms. The concept of addiction is not easy to define, and the usage of the term addiction has been considered controversial. Smartphone addiction is generally conceptualized as a behavioral addiction including mood tolerance, silence, withdrawal, conflict. Addiction has caused mental health, physical health, and neurological problems. furthermore, tolerance, silence, withdrawal and craving have been a associated with excessive smartphone use.

Its prevalence worldwide has been estimated between 7.6 and 34.0% in the general population before the covid-19 pandemic. The prevalence of smartphone addiction was 23%, while depression was present among 45% of the study participants. Comparatively higher duration of smartphone uses was significantly associated with smartphone addiction.

In recent years mobile telecommunication system have grown significantly and mobile become an essential part of daily life and are very popular among the people of almost every age group. It has virtually affected the societies accessibility, security, safety, coordination of business, social activities and has become a part of culture of the world.

Research Problem: A study to assess the attitude of parents on addiction of smartphone among children in selected area of Makhnumajra, Baddi, H.P

Objectives:

- 1. Assess the level of attitude on usage of smartphone by children among parents.
- 2. To find out association between level of attitude of parents on addiction of smartphone by children with their selected demographic variables.

Assumption: The study assumes that

- 1. Parents have different level of attitude regarding usage of smartphone by children.
- 2. Parents will be willing to participate in study, will feel free and respond honestly tothe tool.
- 3. Parents can have significant level of knowledge regarding usages of smartphoneamong their children

Delimitation: Study is limited to the parents only who are

- 1. Villagers of Makhnumajra, Baddi.
- 2. Having child of age group in between 1 to 14 years.
- 3. Present at the time of data collection.

II. Material & Methods

Research approach: - quantitative descriptive approach

Research design: - descriptive research design

 $\textbf{Research setting: -} \ study \ was \ conducted \ in \ selected \ area \ of \ makhnumajra, \ baddi(h.p)$

Target population: - parents in selected area of makhnumajra, baddi

Sample: - parents who have children between age group of 1 year to 14 years in selected area of makhnumajra

Sample size: - 120 parents.

Sampling technique: - random sampling technique was used to select thesampling.

Development And Description Of Tool: -

Development of tool:

A Likert scale is used to assess the attitude of parents on addiction of smartphone among children was conducted. The tool was divided into two parts: -

Section A: - socio- demographic variables

Section B: - likert scale Total consists of 27 items.

Description of tool:

The tool consists of:

Section A: - Socio- Demographic variables which includes gender, age group, religion, type of family, education of mother, education of father, sex of child, number of children, internet connection, time spend on mobile phone. This part consists of personal information.

Section B: - This part consists of Likert scale to assess the attitude of parents on addiction of smartphone among children.

Validity Of Tool: -

The validity of tool was determined by expert's opinions. The tool was given to experts from Nursing field as well as from language teachers (Hindi or English both)

Suggestions and modification by experts were included in the tool.

Reliability Of Tool: -

Reliability was established through Karl's Pearson method. The co-efficient of correlation was computed and reliability was found to be 0.77. The tool was found to be positively reliable to conduct the study.

Ethical Consideration: -

Permission was taken from Principal of BUEST Nursing College, Pradhan of Makhnumajra. Written consent was taken from individual subject before administering the tool.

Data Collection Procedure: -

The study was conducted in selected area of Makhnumajra, Baddi. Written permission was taken from Principal of BUEST Nursing College, Pradhan of Makhnumajra. After taking written informed consent, tool was administered to the selected sample and they were asked to fill it.

Plan Of Data Analysis: -

Analysis and interpretation of data was based on objectives and was done by using descriptive and inferential statistics i.e., by calculating chi-square test.

The level of significance choose was p<0.05. Tables were used to present significant findings.

Chi-square test was used to assess the level of attitude regarding usage of smartphoneby children among parents.

Data Analysis And Interpretation Section 1

Demographic Characteristics Of The Sample

N = 120

DEMOGRAP	HIC VARIABLES	FREQUENCY			
Variables	Options				
Gender	Male	78%	94		
	Female	21%	26		
	18-25 year	60%	72		
. [26-30 year	16%	20		
Age	31-40 year	20%	24		
	40 or above	Options Male 78% Female 21% 8-25 year 60% 6-30 year 16% 1-40 year 20% 1-40 year 1-40 year	4		
Religion	Hindu	93%	112		
	Sikh	7%	8		
	Muslim	0%	0		
	Others	0%	0		
Type of Family	Nuclear	87%	104		
	Joint	13%	16		
	Below Matriculation	3%	4		
Education of Mother	Matriculation	36%	44		
	Intermediate	30%	36		
	Graduate or above	23%	28		
	Below matriculation	13%	16		
Education ofFather	Matriculation	20%	24		
	Intermediate	20%	24		
	Graduate or above	46%	56		
Sex of Child	Male	46%	56		
	Female	53%	64		
	1	53%	64		
No. of Child	2	33%	40		

	More than 2	13%	16
Internet	Available	56%	68
Connection	Not available	43%	52
Time spends onmobile phone	1-2 hour	43%	52
	2-3 hour	56%	68
	More than 3 hours	0%	0

TABLE NO. 1: - Depicts that majority i.e. 94(78%) of subjects were male, majority 72(60%) subjects were in age group of 18-25 years, majority 112(93%) of subjects belongs to Hindu, majority 104(87%) were belong to nuclear family, majority 64(53%) of subjects having female child, majority 64(53%) of subjects having one child, majority68(56%) of subjects have internet connection, majority 68(56%) of subject's children spend 2-3 hours on mobile phone.

Charts

Fig.1: -Frequency And Percentage Distribution Of Samples According To Demographic Sample.

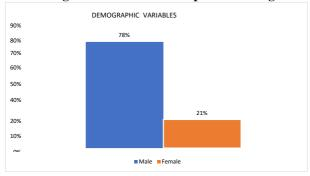


Fig 1. Depicts that majority (78%) parents were male and minority (21%) were female.

Fig.2: -Frequency And Percentage Distribution Of Samples According To Age Group.

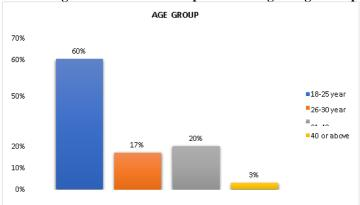


Fig.2 Depicts that out of total 120 parents, majority (60%) were in the age group of 18-25 years where as minority (3%) were in the age group of 36-45 years.

Fig.4: -Frequency And Percentage Distribution Of Samples According To Type Of Family.

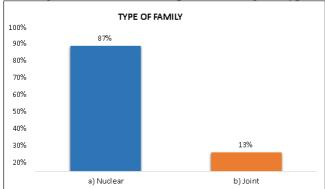


Fig.4: - Depicts that majority (87%) were having nuclear family and minority (13%) werehaving joint family.

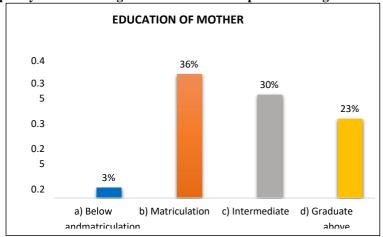


Fig.5: -Frequency And Percentage Distribution Of Samples According To Education Of Mother.

Fig.5: - Depicts that out of 120 parents, minority (3%) were below matriculation, majority (36%) of mothers were having education in matriculation while (30%) were having intermediate and (23%) were graduate and above.

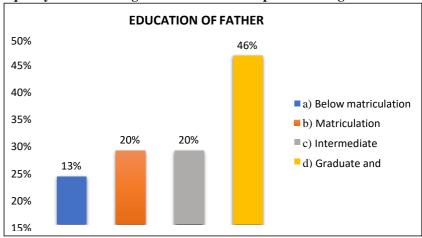


Fig.6: -Frequency And Percentage Distribution Of SamplesAccording To Education Of Father.

Fig. 6: - Depicts that out of 120 parents, minority (13%) fathers were below matriculation, (20%) were having matriculation, (20%) were intermediate and majority (46%) were graduate or above.

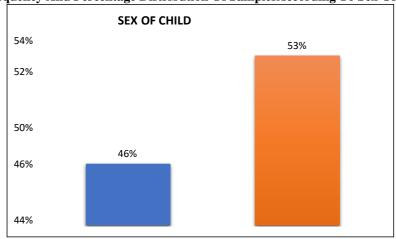


Fig.7: -Frequency And Percentage Distribution Of Samples According To Sex Of Child.

Fig.7: - Depicts that out of 120 parents, majority (53%) were female and minority (46%) were males.

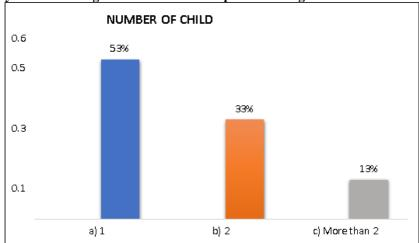


Fig.8: -Frequency And Percentage Distribution Of Samples According To Number Of Children.

Fig. 8: - Depicts that out of 120 parents, majority (53%) ere having 1 child, (33%) werehaving 2 child and minority (13%) were having more than 2 children.

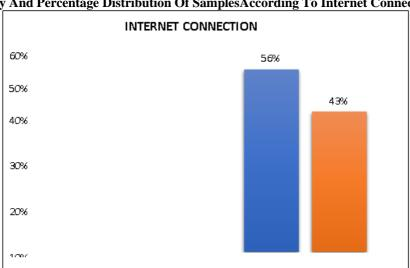


Fig.9: -Frequency And Percentage Distribution Of Samples According To Internet Connection.

Fig. 9: - Depicts that majority (56%) were having available internet connection andminority (43%) were not having internet connection.

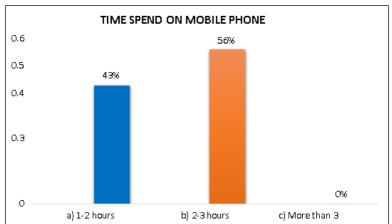


Fig. 10: - Frequency And Percentage Distribution Of Samples According To Time Spend On Mobile Phone.

Fig. 10: - Depicts that majority (56%) children spend 1-2 hour on mobile phone andminority (43%) were spend 2-3 hours.

Section 2 Finding related to assessment of attitude regarding addiction of smartphone by children among parents. N=120

CRITERIA MEASURE OF ATTITUDE SCORE						
Category score	Percentage	Frequency				
Up to 25% disagree	3.33	4				
26% - 50% strongly disagree	33.33	40				
51% - 75% agree	10.00	12				
Above 75% strongly agree	53.33	64				

Table No 2. Depicts that majority (53.33%) subjects were having strongly agree andminority (3.33%) were having disagree.

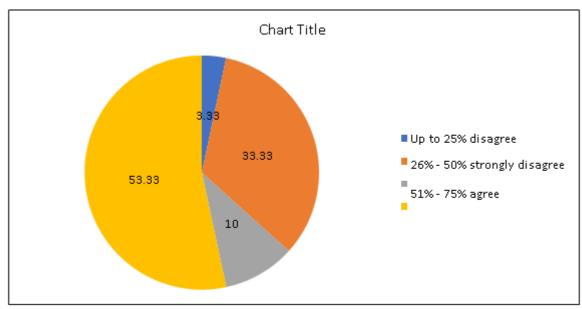


Fig 11:- Depicts that (3.33%) parents up to 25% were disagree, (10.00%) have 26%-50% were agree, (33.33%) have 51%-75% were strongly disagree and (53.33%) have above 75% strongly agree.

Section 3 Findings related to association between attitude regarding addiction of smartphone by children among parents and selected socio-demographical variables.

Demographic variables		Levels (N=120)				Association with knowledge score				
Variables	Options	Disagree	Strongly Disagree	Agree	Strongly Agree	Chi Test	P Value	Df	Table Value	result
Gender	Male	0	8	8	4	1.755	0.941	6	12.59	Not
	Female	4	48	32	8					Significant
	18-25 years	4	40	24	4					
Age	26-30 Years	0	12	8	0	7.3	0.596	9	16.916	Not
	31-35 Years	0	12	4	8					Significant
	36-45 years	0	0	4	0					
	Hindu	4	56	40	12					
Religion	Muslim	0	8	0	0	1.875	0.595	3	7.815	Not
	Sikh	0	0	0	0					Significant
	Christian	0	0	0	0					
Type of	Nuclear	4	56	32	12	1.010	0.799	3	7.815	Not
Family	Joint	0	8	8	0					Significant
	Below	0	0	0	0					
Educationof	Matriculation									
Mother	Matriculation	0	16	8	4					
	Intermediate	0	8	4	4	35.860	0.00	12	21.026	Significant
	Graduation or above	0	16	16	4					
	Below	4	24	20	8					
Educationof	Matriculation									
Father	Matriculation	0	16	8	0					Not
	Intermediate	0	12	8	4	3.626	0.934	9	16.919	Significant

DOI: 10.9790/1959-1305011826 www.iosrjournals.org 25 | Page

						_		_		_
	Graduate or	0	12	4	0					
	above									
Sex of	Male child	4	40	32	8	1.833	0.608	3	7.815	Not
the child	Female Child	0	24	20	8					Significant
Number of	One	4	36	16	8					
Children	Two	0	16	20	4	4.555	0.871	9	16.919	Not
	Three	0	4	4	0					Significant
	Four or more	0	8	0	0					
Internet	Available	0	20	28	8	5.073	0.167	3	7.815	Not
connection	Not-available	4	44	12	4					Significant
Time spendson	1-2 Hour	4	32	8	8					
mobile phone	2-3 hour	0	32	32	4	4.448	0.214	3	7.815	Not
	More than	0	0	0	0					Significant
	3 hours									

Significant (p≤0.05); Not Significant (>0.05)

III. Summary Of The Study Findings

Regarding level of attitude of parents among addiction of smartphone of children were found to be like this:

The level of attitude of parents regarding addiction of smartphone among children revealed that out of 120 parents 4(3.33) parents were disagree, 40(33.33) parents were strongly disagree, 12(10.00) parents were agree and 64(53.33) parents were strongly agree regarding addiction of smartphone of children.

With regard to the association between the attitude regarding addiction of smartphone by children among parents and selected socio- demographic variables in the present study findings revealed that there was a significantly associated with mother's education.

IV. Conclusion: -

The study participants showed strongly agree attitude regarding addiction of smartphone by children and significant association was found among education of mother.

References

- [1] Priya Sp And Sonia K, L, S (2021) Parents Perception On Mobile Phone Usage Of Their Children And Knowledge On Its Hazard In Selected Hospital, Mangalore J Health Allied Sci Nu 12:32-37 Cited On 28/12/23.
- [2] Buabbas A. Hasan H Shehab A, 2021. Parents Attitude Towards School Students Overuse Of Smartphone And Its Detrimental Health Impact Qualitative Study JmirPaediatric Parental 4(2). Article 24196 Doi 10.2196/24196 Cited On 3/12/23.
- [3] Ageel A.N (2019) Impact Of Mobile Phone Usage On Same Health Aspect Of Children And Adolescent Evidenced Based Review Article. The Journal Medical Research 5(4)159-161 Iss 2395-7565 Cited On 12/10/23.
- [4] Chau, C, L (2014) Positive Technological Development For Young Children In The Context Of Children Mobile Apps, Tuft University, Cited On 15/10/23.
- [5] Clements R (2004). An Investigation Of The State Of Outdoor Play Contemporary Issues In Early Childhood; 5(1), 68-80 Doi 10.2304/ Cie 2004.5.1.10 Cited On 11/11/23.
- [6] Kuwati National Ict Figures.2019 Citra. (2020/08/02), Cited On 11/11/23.
- [7] Kim M.2015 Smartphone Addiction: Focused Depression, Aggression And Impulsion Among College Students. Indian J Sci Technel; 8(25): 1-8. Doi: 10,17485/2015/V8i25/80215, Cited On 6/12/23.
- [8] Shin Ym, Shin Km. 2014 Emotional And Behavioural Problems Related To Smartphone Overuse In Elementary School Children. J Korean Neuropsychiatric. Assoc. (2014;53 Ls): 320-32, Cited On 16/12/23.
- [9] Griffiths, M.; Kuss, D. 2014 Adolescent Social Media Addiction (Revisited). Educ. Health 2017, 35, 49–52. [Google Scholar] Cited On 16/12/23.
- [10] Karim R; Chaudhri P. 2012 Behavioural Addiction: An Overview. J. Psychotic.Drugs; 44: 5-17.
 Doi 10.1080/02791072.2012.662859. [Pubmed] [Cross Ref] Google [Scholar], Cited On 9/10/23.
- [11] Grant J.E; Potenza M.N; 2010 Introduction To Behavioural Addictions. J. Drug Alcohol Abus. 36: 233-241.
 Doi 10.3109/00952990. 2010.491884.[Pmc Free Article] [Pubmed] [Cross Ref] [Google Search], Cited On 20/10/23.
- [12] Montag C; Wegmanne; 2021 How To Internet Use Disorders And What To Do What "Smartphone Addiction" J. Behave. Addict;9: 908-914.Doi: 10.1556/2006.82019.59. [Pmc Free Article] [Pubmed] [Cross Ref] [Google Scholar] Cited On 19/10/23.